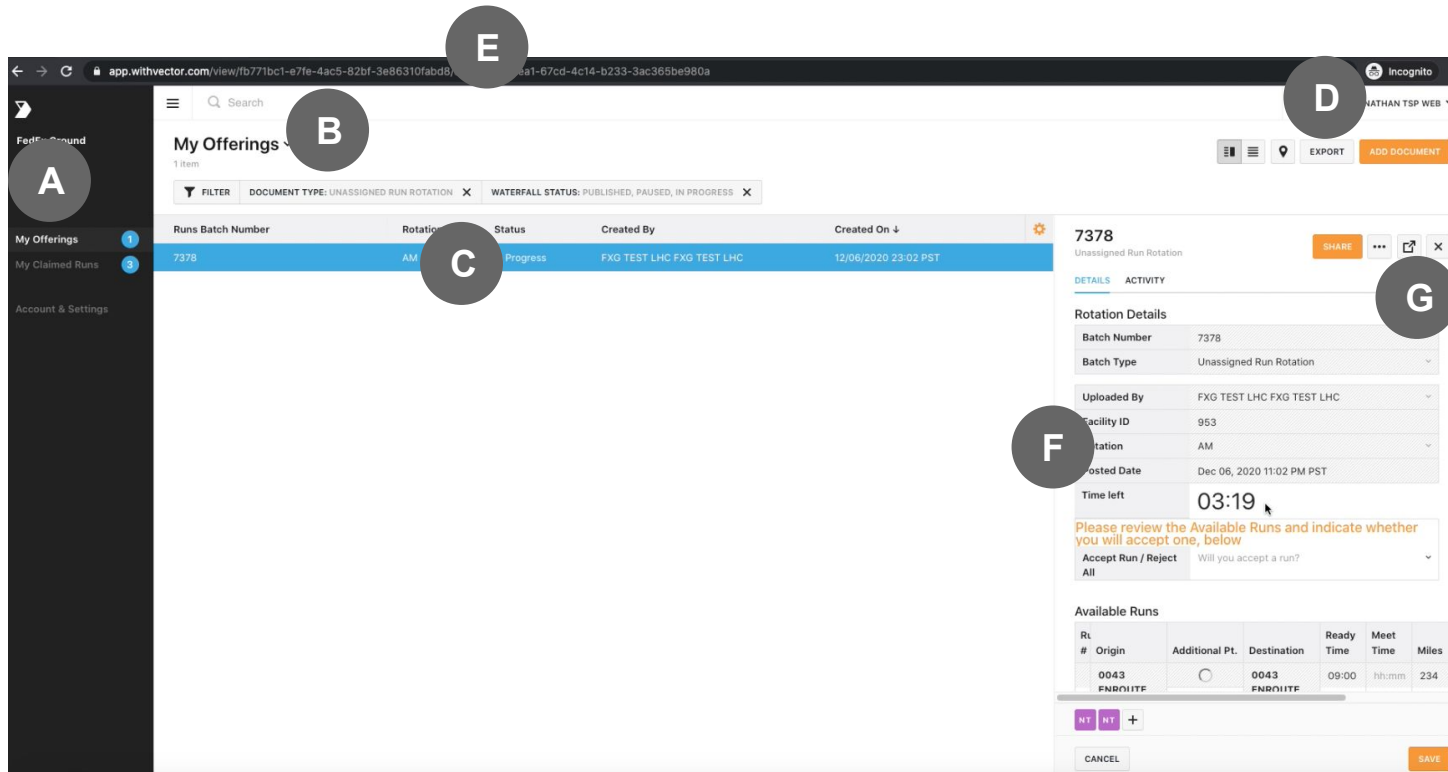


At login, the AO/BC can view any currently active Offerings and any previously Claimed Runs.

Below is a broad overview of the menu and application interface.



**A NAVIGATION MENU:** Allows for movement between **Offerings** for **TSPs** and **Claimed Runs**. Blue badges will indicate the number of Offerings or Claimed Runs currently in view.

**B FILTERS:** Modify information viewed for Offerings and Claimed Runs. User filter settings can be saved for future use. Filters can be used to view overall information or drill down to specific details.

**C My Offerings:** To view Offering details, click into the row and a details panel will open. The Offerings table can be sorted by clicking on the headers. Columns can be added or removed by clicking the orange gear button.

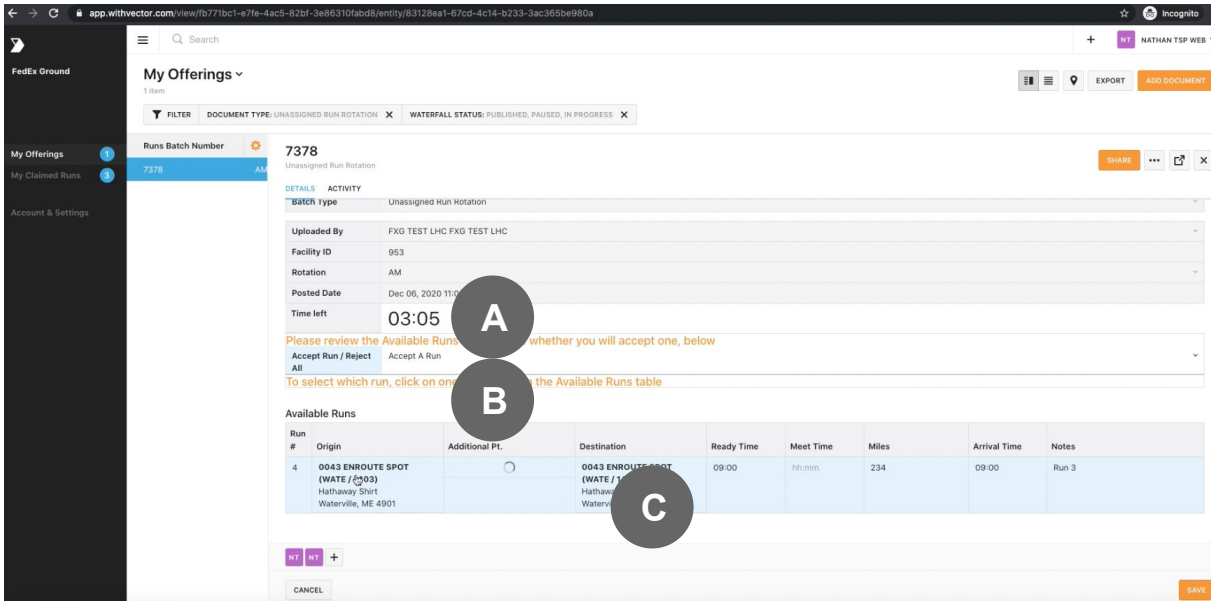
**D EXPORT:** Extract the current table view to Excel.

**E UNIQUE URL:** Every screen in Vector has a unique URL to bookmark for easier navigation.

**F DETAIL PANEL:** Drag the middle divider to see more of the detail panel

**G FULL SCREEN:** You can also expand the detail panel into full screen mode for easier viewing

Once the Run Offering Rotation has been started by a Fedex facility, you will receive both an email and a text message with a link to the Offering to view it. When it is your turn, you will receive another text message and email to accept or decline the Run Offering. If you do not make a selection within a few minutes, your turn will expire until the LHC at that Facility marks your Tractor as available for the next Offering.



**My Offerings**

Runs Batch Number: 7378

Unassigned Run Rotation

DETAILS ACTIVITY

Run Type: Unassigned Run Rotation

Uploaded By: FXG TEST LHC FXG TEST LHC

Facility ID: 953

Rotation: AM

Posted Date: Dec 06, 2020 11:00

Time left: 03:05

Please review the Available Runs table and select whether you will accept one, below

Accept Run / Reject All

To select which run, click on one of the rows in the Available Runs table

Run #	Origin	Additional Pt.	Destination	Ready Time	Meet Time	Miles	Arrival Time	Notes
4	0043 ENROUTE SPOT (WATE / 1403) Hathaway Spct Waterville, ME 4901		0043 ENROUTE SPOT (WATE / 1403) Hathaway Spct Waterville, ME 4901	09:00	09:00	234	09:00	Run 3

CANCEL SAVE

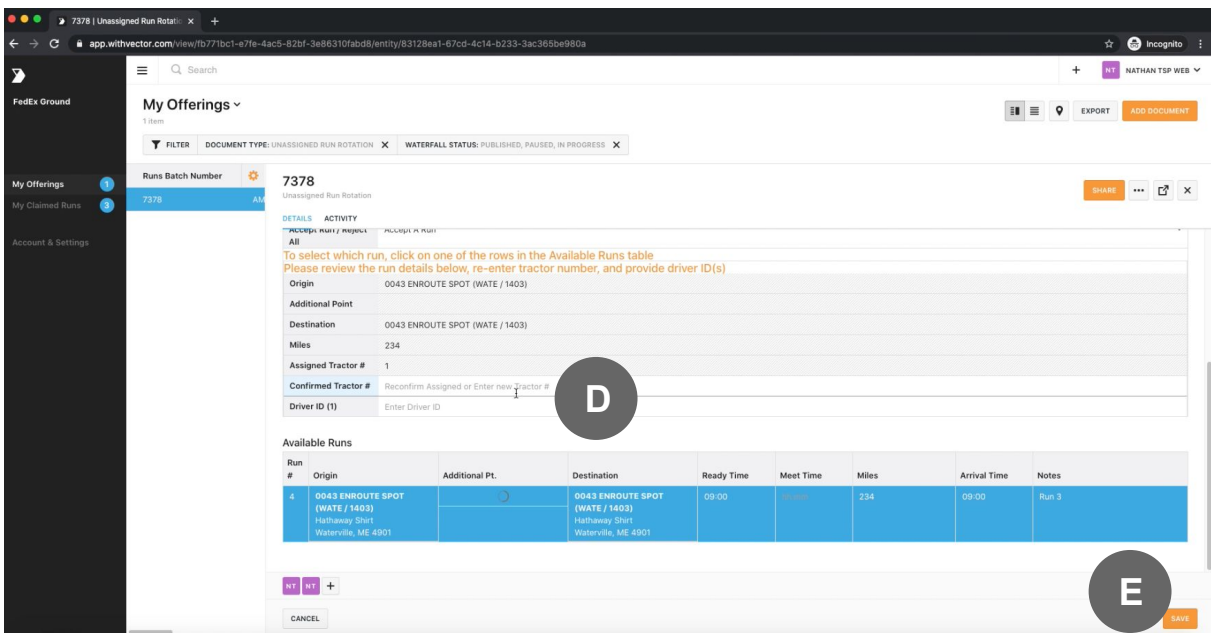
**A SHOT CLOCK:** This shows the current time left for your Run Offering response.

**B ACCEPT RUN:** You can accept a run or decline all runs. Declining all runs will also ask for a reason if you decline.

**C RUN SELECTION:** Hovering over the Run will highlight it in blue. Click to select that run.

**D DRIVER AND TRACTOR ID:** Once a run is selected, you can enter the Tractor and Driver Id for that run. Only Tractor Id is required. You can enter Driver Id later in the Claimed Run Offering.

**E SAVE:** Select Save once you have entered in all required fields



**My Offerings**

Runs Batch Number: 7378

Unassigned Run Rotation

DETAILS ACTIVITY

Run Type: Unassigned Run Rotation

Uploaded By: FXG TEST LHC FXG TEST LHC

Facility ID: 953

Rotation: AM

Posted Date: Dec 06, 2020 11:00

Time left: 03:05

Please review the Available Runs table and select whether you will accept one, below

Accept Run / Reject All

To select which run, click on one of the rows in the Available Runs table

Please review the run details below, re-enter tractor number, and provide driver ID(s)

Origin: 0043 ENROUTE SPOT (WATE / 1403)

Additional Point:

Destination: 0043 ENROUTE SPOT (WATE / 1403)

Miles: 234

Assigned Tractor #: 1

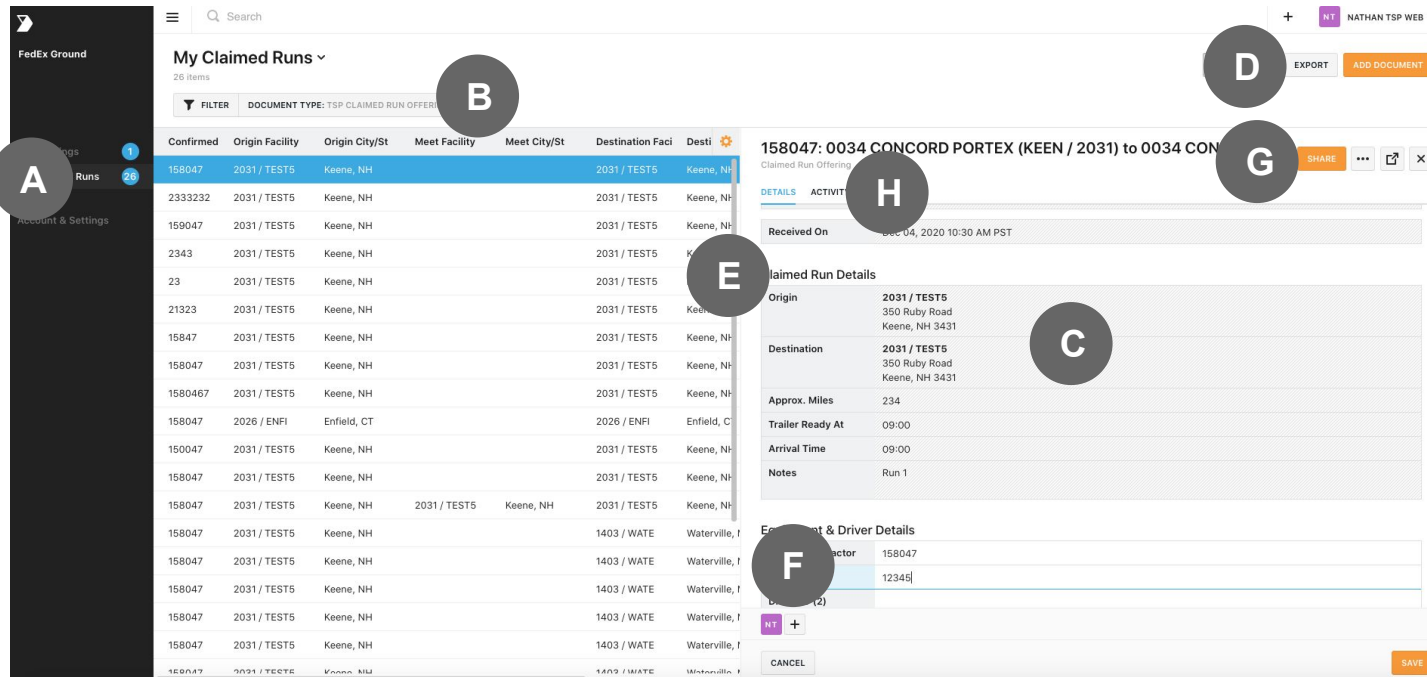
Confirmed Tractor #: Reconfirm Assigned or Enter new Tractor #

Driver ID (1): Enter Driver ID

Run #	Origin	Additional Pt.	Destination	Ready Time	Meet Time	Miles	Arrival Time	Notes
4	0043 ENROUTE SPOT (WATE / 1403) Hathaway Spct Waterville, ME 4901		0043 ENROUTE SPOT (WATE / 1403) Hathaway Spct Waterville, ME 4901	09:00	09:00	234	09:00	Run 3

CANCEL SAVE

Once you have accepted the Run, you will receive a text and a “Claimed Run Offering”. This serves as the “receipt” of your Run Offering. In addition, you can share this Claimed Run Offering within your TSP (e.g., to Drivers) and update the Tractor or Driver Ids previously entered.



The screenshot shows the 'My Claimed Runs' interface. On the left is a dark sidebar with a 'FedEx Ground' logo and navigation links. The main area has a search bar and a table of runs. A callout 'A' points to the sidebar. Callout 'B' points to the 'My Claimed Runs' header. Callout 'C' points to the 'Claimed Run Details' panel. Callout 'D' points to the 'EXPORT' button. Callout 'E' points to the table header. Callout 'F' points to the 'Tractor' field in the details panel. Callout 'G' points to the 'SHARE' button. Callout 'H' points to the 'DETAILS' tab in the details panel.

Confirmed	Origin Facility	Origin City/St	Meet Facility	Meet City/St	Destination Faci	Desti
158047	2031 / TEST5	Keene, NH			2031 / TEST5	Keene, NH
2333232	2031 / TEST5	Keene, NH			2031 / TEST5	Keene, NH
159047	2031 / TEST5	Keene, NH			2031 / TEST5	Keene, NH
2343	2031 / TEST5	Keene, NH			2031 / TEST5	Keene, NH
23	2031 / TEST5	Keene, NH			2031 / TEST5	Keene, NH
21323	2031 / TEST5	Keene, NH			2031 / TEST5	Keene, NH
15847	2031 / TEST5	Keene, NH			2031 / TEST5	Keene, NH
158047	2031 / TEST5	Keene, NH			2031 / TEST5	Keene, NH
1580467	2031 / TEST5	Keene, NH			2031 / TEST5	Keene, NH
158047	2026 / ENFI	Enfield, CT			2026 / ENFI	Enfield, CT
150047	2031 / TEST5	Keene, NH			2031 / TEST5	Keene, NH
158047	2031 / TEST5	Keene, NH			2031 / TEST5	Keene, NH
158047	2031 / TEST5	Keene, NH	2031 / TEST5	Keene, NH	2031 / TEST5	Keene, NH
158047	2031 / TEST5	Keene, NH			1403 / WATE	Waterville, ME
158047	2031 / TEST5	Keene, NH			1403 / WATE	Waterville, ME
158047	2031 / TEST5	Keene, NH			1403 / WATE	Waterville, ME
158047	2031 / TEST5	Keene, NH			1403 / WATE	Waterville, ME
158047	2031 / TEST5	Keene, NH			1403 / WATE	Waterville, ME
158047	2031 / TEST5	Keene, NH			1403 / WATE	Waterville, ME
158047	2031 / TEST5	Keene, NH			1403 / WATE	Waterville, ME

**A CLAIMED RUNS:** Shows you the list of all Claimed Runs accepted by you as a TSP.

**B FILTERS:** Modify information viewed for Claimed Runs. User filter settings can be saved for future use. Filters can be used to view overall information or drill down to specific details.

**C DETAIL PANEL:** To view Claimed Run details, click into the row and a details panel will open. The table can be sorted by clicking on the headers. Columns can be added or removed by clicking the orange gear button.

**D EXPORT:** Extract the current table view to Excel.

**E DIVIDER:** Drag the middle divider to see more of the detail panel

**F TRACTOR AND DRIVER IDs:** Enter or change the previously entered Driver or Tractor Ids here. Press Save once changed.

**G SHARE:** You can share this Run Offering to your Drivers or other TSP personnel using Vector

**H COMMENTS/ACTIVITY:** You can also comment to any personnel this Claimed Run Offering has been shared to.